

68th MEETING OF THE COMMITTEE OF PERMANENT REPRESENTATIVES TO THE UNITED NATIONS HUMAN SETTLEMENTS PROGRAMME

Quarterly Report of the Financial Status of UN-Habitat (HSP/CPR/68/9)

Table of Contents

Table of contents(i)
Introduction1
Aggregate results
Performance of the Core Funds
Performance of the Ear-marked Funds
Fund balances and reserves
Statement of financial performance for the period ended 30 th September 20179
Comparison of actuals and budget
Status of foundation general purpose, pledges and contributions
Status of earmarked contributions
Top 10 Donors of UN Habitat 2011-2016 19

1. Introduction

This financial status contained in the annexes is presented as at 31th December 2017 and provides an overview of <u>UN-Habitat's interim financial performance</u> for the period then ended. The statement is based on International Public-Sector Accounting Standards. A more complete presentation of the performance of UN-Habitat will be made in due course to the sub-committee on finance, based on the financial statement for 2018.

2. Aggregate Results

2.1. Revenue

Total revenue at the end of the fourth quarter, comprising of the regular budget, foundation general purpose, programme support, foundation special purpose and technical co-operation amounted to \$177.6 million (2016-Q4: \$241.1 million). Of this amount, \$28.9 million which is 16.3% was from core funds (2016-Q4: \$29.9 million) while \$148.7 million which is 83.7% was from earmarked resources (2016-Q4: \$211.2 million).

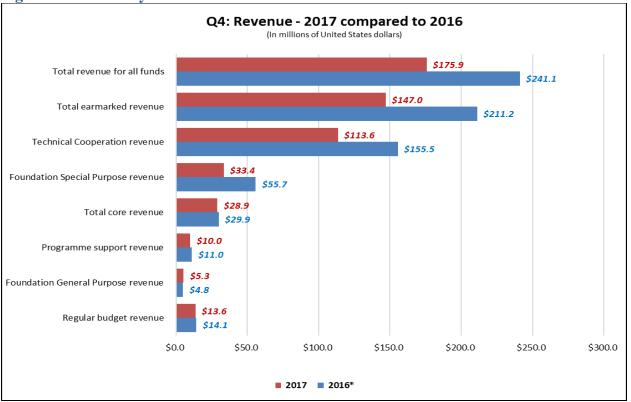
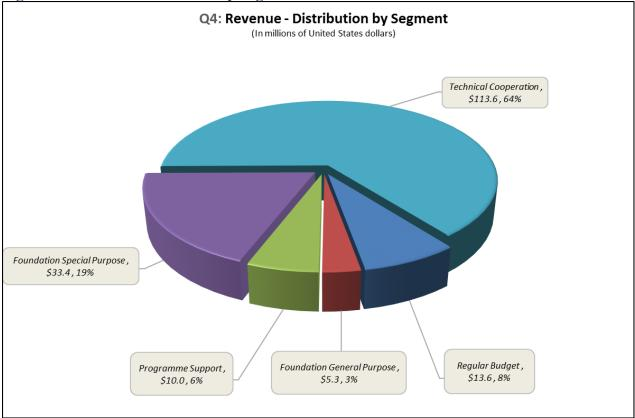


Figure 1: Revenue by Source of Fund

Figure 2: Revenue Distribution by Segment



2.2. Expenditure

2.2.1. Budgeted expenditure

Total annual expenditure budget for the year 2017 amounted to \$241.5 million (Biennium: \$482.3 million) of which \$49.1 million which is 20.3% relates to core (Biennium: \$97.5 million) and \$192.4 million which is 79.7% relates to earmarked activities (Biennium: \$384.8 million).

2.2.2. Allotted budgeted expenditure

Out of the total annual operating expenditure budget of \$241.5 million, a total of \$214.4 million was allotted and released representing 88.8%. This allotted amount represents \$34.9 million (16.3%) relating to core and \$179.5 million (83.7%) relating to earmarked activities.

2.2.3. Actual expenditure

Total actual expenditure amounted to \$201.4 million (2016-Q4: \$199.7 million) of which \$33.1 million representing 16.4% is for core funds (2016-Q4: \$31.7 million) while \$168.3 million (83.6%) is for earmarked funds (2016-Q4: \$168.0 million). This represents about 83.4% execution rate on the WP&B annual budget and 93.9% on period allotted and released budget.

Figure 3: Expenditure by Source of Fund

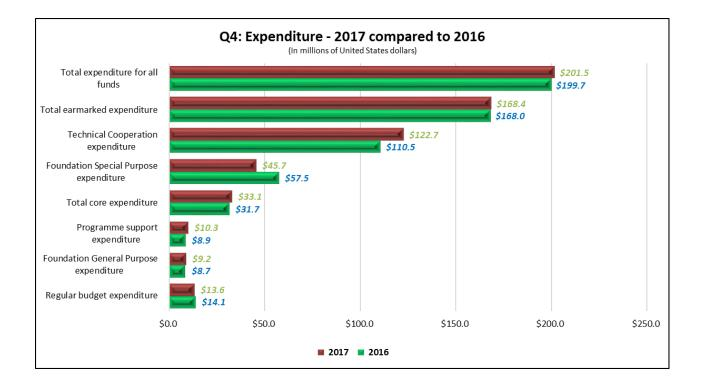
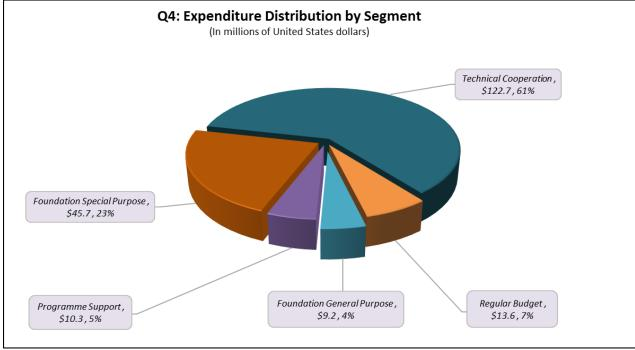


Figure 4: Expenditure distribution by Segment



3. Performance of Core Funds

Core funds comprise of the regular budget, foundation general purpose and programme support. As at the reporting date, total core funds results were as follows:

3.1. Revenue

Total core revenue, comprising of the regular budget, foundation general purpose and programme support amounted to \$28.9 million. Regular budget amounted to \$13.6 million, foundation general purpose amounted to \$5.3 million (of which Voluntary Contributions amounted to \$2.6 million) while programme support accounted for \$10.0 million.

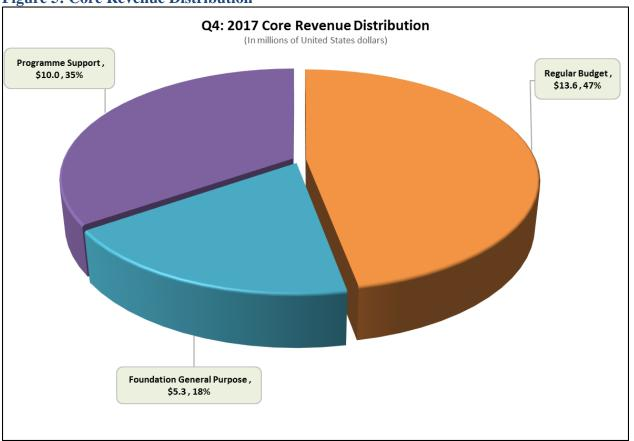


Figure 5: Core Revenue Distribution

3.2. Budgeted core expenditure

Total budgeted core operating expenditure for the year amounted to \$49.1 million. This comprised of \$11.6 million of regular budget (23.6%), \$22.8 million foundation general purpose (46.4%) and USD 14.7 million programme support (30.0%).

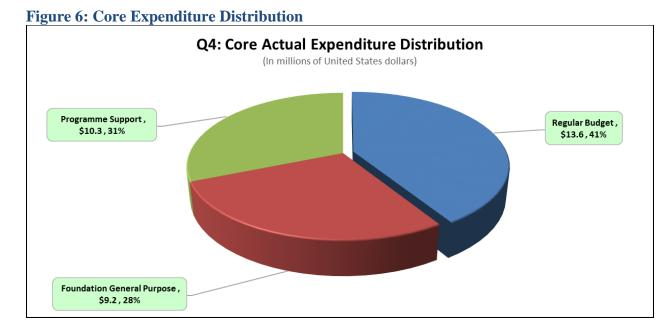
3.3. Allotted core expenditure budget

Of the allotted core budget of \$34.9 million, \$12.9 million (37.0%) represented regular budget, \$9.6 million (27.5%) represented foundation general purpose while \$12.4 million (35.5%) was for programme support.

3.4. Actual core expenditure:

Total actual core expenditure amounted to \$33.1 million which was 94.8% of the allotted core amount and 67.4% of the annual WP&B annual budget. Regular budget expenditure of \$13.6 million represents about 105.4% of allotted amount and 117.2% of annual budget. The amount represents 41.1.6% of total core expenditure. Foundation general purpose expenditure of \$9.2 million is 95.8% of allotment and 40.4% of the

annual budget. This represents 27.8% of total core expenditure. Expenditure of \$10.3 million on programme support is 83.1% of allotted amount and 70.1% of the annual budget. This represents 31.1% of total core expenditure.



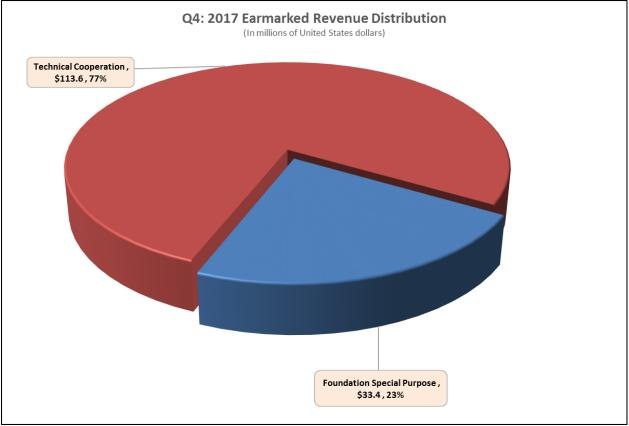
4. Performance of Ear-marked Funds

Ear-marked funds comprise of the foundation special purpose fund and technical cooperation fund. As at the reporting date, total earmarked funds results were as follows:

4.1. Revenue

Total ear-marked revenue, comprising of the foundation special purpose and technical co-operation amounted to \$147.0 million. Foundation special purpose amounted to \$33.4 million which is 22.7% of total earmarked revenue while technical cooperation accounted for \$113.6 million which is 77.3% of total earmarked revenue.

Figure 7: Earmarked Revenue Distribution



4.2. Budgeted Ear-marked expenditure

Total budgeted earmarked operating expenditure for the reporting period amounted to \$192.4 million. This comprised of \$45.2 million (23.5%) of foundation special purpose budget and \$147.2 million (76.5%) of technical cooperation budget.

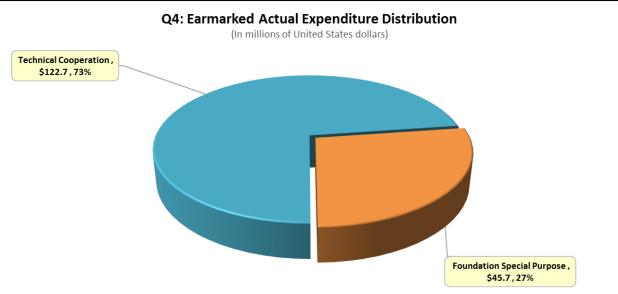
4.3. Allotted ear-marked expenditure budget:

Of the allotted budget of \$179.4 million, \$41.1 million (22.9%) represented foundation special purpose while \$138.3 million (77.1%) was for technical cooperation.

4.4. Actual earmarked expenditure:

Total actual ear-marked expenditure for the period amounted to \$168.4 million which was 93.9% of the allotted budget and 87.5% of the annual budget. Foundation special purpose expenditure of \$45.7 million represents 27.1% of total ear-marked expenditure and is 111.2% allotted budget execution and about 101.1% of the annual budget. Expenditure of \$122.7 million on technical cooperation is 72.9% of total ear-marked expenditure and 83.4% of the annual budget.

Figure 8: Earmarked Expenditure Distribution



5. Fund balances and reserves

5.1. Core Funds

Total Core fund balances and reserves at the start of the year amounted to \$21.8 million with \$6.1 million (28.0%) in the Foundation General Purpose account and \$15.7 million (72.0%) in the Programme Support account. The funds included mandatory reserves of \$4.6 million and \$2.9 million respectively. Total core fund balances at the end of the reporting period amounted to \$17.6 million representing \$2.6 million for the Foundation General Purpose account and \$15.0 million for Programme Support account, inclusive of the mandatory reserves. No fund balances are realised for regular budget.

5.1.1. Foundation general purpose fund balances

The total fund balances of \$2.6 million represent the mandatory general reserve of \$2.6 million, a reduction from \$4.6 million following Governing Council resolution. An inter-fund transfer of \$0.4 million was made from Programme Support account to regularize the fund balance in line with the Executive Director's authority on administration of Programme Support revenue. An additional inter-fund transfer of This means that the spendable portion of fund balances was depleted at the end of the year.

5.1.2. Programme support fund balances

The Programme support fund balances of \$15.0 million include a mandatory reserve of \$2.9 million. An inter-fund transfer of \$0.4 million was made to the Foundation General Purpose account. Spendable fund balances available at the end of the period amount to \$12.0 million. At the current rate of expenditure and commitments, these reserves are adequate to cover one year of operations in the event there is a decline in the inflow of Programme support revenue. This is an adverse situation considering that Programme Support has also been called to bail out the troubled Foundation General Purpose.

5.2. Ear-marked Funds:

Total ear-marked fund balances and reserves at the start of the year stood at \$372.2 million represented by \$109.0 million (29.3%) in the Foundation Special Purpose and \$263.2 million (70.7%) in the Technical Cooperation account inclusive of reserves of \$4.0 million and \$11.4 million respectively. Fund balances at the end of the reporting period amounted to \$350.9 million representing \$96.8 million and \$254.1 million for the Foundation Special Purpose Technical Cooperation respectively inclusive of reserves.

5.2.1. Foundation special purpose fund balances

The Foundation Special Purpose fund balances of \$96.8 million include a reserve of \$4.0 million. This means that spendable fund balances available at the end of the period amount to \$92.8 million.

5.2.2. Technical cooperation fund balances

The Technical cooperation fund balances of \$254.1 million include a reserve of \$11.4 million. This implies that spendable fund balances available at the end of the reporting period amount to \$242.7 million.

6. Conclusion

A summary of the revenue, expenses, fund balances and reserves is provided in Annex A, while the comparison of actuals and budget is shown in Annex B. Details of non-earmarked and earmarked contributions are given in Annexes C to F.

The financial position of the Foundation General Purpose reached the lowest point at the end of the period and is in dire need of a cash injection. Across the core budget, UN-Habitat is likely to incur a deficit of \$4.2 million for 2017, which has further depleted fund balances. In order to resolve a situation which has been unsustainable for some years, there is an urgent need for a Member State decision to address the financial challenges faced by the Foundation General Purpose fund and core budget as a whole if basic mandated operations are to continue in 2018 and beyond.

Annex A

INTERIM STATEMENT OF FINANCIAL PERFORMANCE FOR THE PERIOD ENDED 31 DECEMBER 2017 BY SEGMENT

[In thousands of United States Dollars]

Description		Core	funds		E	armarked func	ls	Other Funds		All Funds		
	Regular Budget	Foundation General Purpose	Programme Support	TOTAL for Core	Foundation Special Purpose	Technical Cooperation	TOTAL for Earmarked	Employee End- of-Service	GROSS Total	Intersegment eliminations	NET Total	
REVENUE												
Assessed contributions	13,613.9	-	-	13,613.9	-	-	-	-	13,613.9	-	13,613.9	
Voluntary Contributions	-	2,598.2	-	2,598.2	32,725.8	111,507.3	144,233.1	-	146,831.3	-	146,831.3	
Programme Support Revenue	-	-	9,443.4	9,443.4	-	-	-	-	9,443.4	(9,443.4)	-	
Other revenue	-	2,625.2	308.7	2,933.9	50.9	522.7	573.6	1,624.8	5,132.3	(5,132.3)	-	
Miscellaneous revenue	-	51.6	223.0	274.6	666.4	1,559.4	2,225.8	89.9	2,590.3	-	2,590.3	
Total Revenue	13,613.9	5,275.0	9,975.1	28,864.0	33,443.1	113,589.4	147,032.5	1,714.7	177,611.2	(14,575.7)	163,035.5	
EXPENSES												
Staff and other personnel costs	12,080.1	8,260.7	6,361.4	26,702.2	19,329.4	34,085.8	53,415.2	160.4	80,277.8	-	80,277.8	
Travel	496.7	286.8	58.7	842.2	4,739.7	2,386.5	7,126.2	-	7,968.4	-	7,968.4	
Acquisitions	43.0	4.5	16.5	64.0	90.5	(175.5)	(85.0)	-	(21.0)	-	(21.0)	
Contractual Services	-	1.9	-	1.9	815.4	656.3	1,471.7	-	1,473.6	-	1,473.6	
Operating Expenses	374.6	183.9	3,734.5	4,293.0	10,885.1	34,345.1	45,230.2	(7.3)	49,515.9	-	49,515.9	
Fellowships, grants and contributions	619.5	441.7	106.0	1,167.2	9,791.7	51,402.8	61,194.5	-	62,361.7	-	62,361.7	
Intersegment eliminations	-	-	-	-	-	-	-	-	-	(14,575.7)	(14,575.7)	
Total Expenses	13,613.9	9,179.5	10,277.1	33,070.5	45,651.8	122,701.0	168,352.8	153.1	201,576.4	(14,575.7)	187,000.7	
Surplus/(Deficit) for the period	-	(3,904.5)	(302.0)	(4,206.5)	(12,208.7)	(9,111.6)	(21,320.3)	1,561.6	(23,965.2)	-	(23,965.2)	
Fund balances as at 01 January 2017	-	6,088.0	15,682.0	21,770.0	109,043.0	263,168.0	372,211.0	(33,582.0)	360,399.0	-	360,399.0	
Adjustments	-	422.6	(422.6)	-	-	-	-	-	-	-	-	
Gross Fund balances at period end	-	2,606.1	14,957.4	17,563.5	96,834.3	254,056.4	350,890.7	(32,020.4)	336,433.8	-	336,433.8	
Statutory Operating Reserves	-	2,606.1	2,932.0	5,538.1	4,023.0	11,360.0	15,383.0	-	20,921.1	-	20,921.1	
Net Fund balances at Period End	-	-	12,025.4	12,025.4	92,811.3	242,696.4	335,507.7	(32,020.4)	315,512.7	-	315,512.7	
Fund Commitments not recognised under IPSAS	265.2	-	-	265.2	-	2,337.6	2,337.6	-	2,602.7	-	2,602.7	

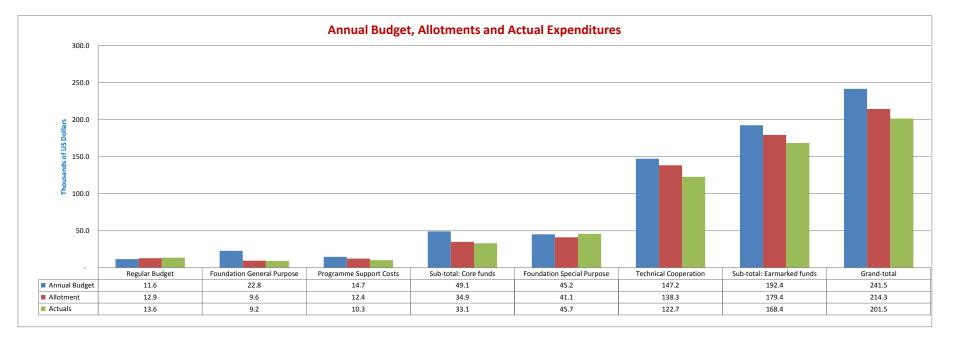
Notes:

1. In line with IPSAS, the expenses of USD 45.7 million for Foundation Special Purpose and USD 122.7 million for Technical Cooperation activities exclude obligations for earmarked activities under implementation amounting to about USD 2.3 million

Annex B

Comparison of actual expenditure with budget [In thousands of United States Dollars]

DESCRIPTION		BUDGET		EXPEN	DITURE	BUDGET EXECUTION						
	Biennial Budget (WP&B)	Annual Budget (WP&B)	Alloted or Released	Actual	Commitments	Execution Rat	e (% of WP&B)	Execution Rate (% of Allotments)				
						Actual Expenses	Actual and Commitments	Actual Expenses	Actual and Commitments			
Regular Budget	22,525.3	11,625.8	12,863.1	13,613.9	265.2	117.1%	119.4%	105.8%	107.9%			
Foundation General Purpose	45,617.4	22,808.7	9,638.5	9,179.5	-	40.2%	40.2%	95.2%	95.2%			
Programme Support Costs	29,391.2	14,695.6	12,423.8	10,277.1	-	69.9%	69.9%	82.7%	82.7%			
Sub-total: Core funds	97,533.9	49,130.1	34,925.4	33,070.5	265.2	67.3%	67.9%	94.7%	95.4%			
Foundation Special Purpose	90,448.0	45,224.0	41,095.2	45,651.8	-	100.9%	100.9%	111.1%	111.1%			
Technical Cooperation	294,367.4	147,183.7	138,337.0	122,701.0	2,337.6	83.4%	85.0%	88.7%	90.4%			
Sub-total: Earmarked funds	384,815.4	192,407.7	179,432.3	168,352.8	2,337.6	87.5%	88.7%	93.8%	95.1%			
Total	482,349.3	241,537.8	214,357.7	201,423.3	2,602.7	83.4%	84.5%	94.0%	95.2%			



Annex C

Status of the General Purpose (Non-earmarked) Pledges and Contributions >> As at 31 December 2017 <<

[In United States Dollars]										
COUNTRY		REV	ENUE - (CASH BA	SIS		(1 =5)	/ENUE - II	PSAS BAS	5 1 5
	2008	2009	2010	2011	2012	2013	2014	2015	2016	2017
Afghanistan			-	500	1,000	1,000				
Algeria	10,000	10,000	10,000						10,000	
Angola			2,550			2,600				
Argentina		2,336		3,000	3,000	5,000	5,000	5,000	10,000	
Austria	98,000									
Bahrain	250,000									
Bangladesh	7,500									
Barbados	3,000	3,000	3,000	3,000	3,000			6,074		14,815
Bhutan										
Botswana										
Brazil										
Burkina Faso			18,931	12,238				34,430		
Cameroon		2,257								
Canada	73,972	63,078	73,529	75,294	150,233		67,307			
Chad		10,000								
Chile	5,000	5,000	5,000	5,000	5,000	5,000	5,000	5,000	5,000	5,000
China					29,980	100,000	150,000	350,000	350,000	350,000
Colombia	12,000	12,000	12,000			11,500				
Cote D'ivore										25,000
Costa Rica										
Cyprus	3,600									
Czech Republic	121,936					7,482	6,719			6,892
Egypt										
Eritrea									50,000	
Ethiopia										
Fiji										
Finland	735,691	701,240	616,076	629,847	609,214	603,292	607,146	517,188		
France	295,680								105,860	
Germany							975,610			
Ghana				14,147		5,444				
Greece	30,000	30,000	30,000							
Haiti							10,000			9,910
India	80,000	80,000	80,000	80,000	100,000	-	129,816	60,246	247,227	100,000
Indonesia										
Israel	10,000	10,000	10,000	10,000	10,000	10,000	10,000	10,000	10,000	10,000
Italy										
Jamaica	4,985									
Japan	148,364	148,364	106,970	96,372	86,735	86,755	46,644	35,586		117,136
Kenya	60,000	60,000	60,000	60,000	70,003	63,798	61,556			68,306
Kuwait			-							
Luxembourg										
Madagascar						850				
Morocco										
Mozambique						10,000	ļļ			
Myanmar							10,000			10,000
Namibia	_					1,000	↓			150,000
Netherlands	1,443,570	1,595,550					ļļ			
Norway*	8,383,219	6,066,226	5,072,727	5,980,479	5,383,052	4,380,936	1,471,454	638,488	598,982	593,014
Pakistan	5,974	5,985	6,007	6,003	5,980	11,948	11,991	5,994	6,000	
Panama			1,000		1,000		1,000			
Philippines	827						ļ		15,000	15,000
Poland	_						ļ			
Portugal	101,801						↓			
Republic of Korea	28,535	86,161	89,522	89,924	88,117	94,169	93,225	90,416	83,783	87,596
Romania							ļ			
Russian Federation	10,000	10,000	10,000	10,000	10,000	10,000	20,000			
Rwanda	5,000	5,000	5,000	5,000	5,000		4,975			
Serbia		8,400					↓			
Sierra Leone							ļ			10,000
Slovenia	7,500						ļ			
Slovakia	_						ļļ		15,609	
South Africa	45,250	45,250	45,250	50,950	86,750		200,000	120,000		283,560
Spain	2,582,000	2,867,400	3,958,500	5,200,000						

Annex C

Total	19,739,404	20,063,048	16,654,707	17,404,924	10,949,737	8,446,069	7,554,756	2,504,024	2,329,523	2,598,199
Zimbabwe				10,000					30,225	
Zambia	20,000									24,970
Venezuela	20,000									
United States of America	991,900	2,000,000	2,050,000	2,000,000	1,900,000	700,000	700,000	600,000	766,838	692,000
United Kingdom	1,436,782	1,600,000	1,580,000							
Uganda		3,011								
Turkey										
Tunisia	807	741	741	658	714	633		602		
Trinidad and Tobago		1,000								
Tanzania	4,666	9,097		5,928		9,382	9,134			
Sweden	2,686,845	4,621,952	2,777,905	3,041,584	2,385,957	2,300,280	2,933,180			
Sri Lanka	15,000		30,000	15,000	15,000	25,000	25,000	25,000	25,000	25,000

Adjustment (Deffered income recognised in 2013)

471,912

Recognised Income for 2014 (IPSAS Adoption)

7,082,844

-

[In United States Dollars]													
Country	Source of Fund		EVENUE - (CASH BASIS	3		R	EVENUE - I	PSAS BASI	8			
		2010	2011	2012	2013	2014	2015	2016		2017			
		Total	Total	Total	Total	Total	Total	Total	Foundation	Tech. Coop	Total		
Afghanistan	Government	1,378,129	67,800	4,031,164	3,179,550	489,939	-	-		(1,657,285)	(1,657,2		
Algeria	General Directorate of Municipal Affairs Afghanistan Government		10,000	10,000	10,000	9,970		-		3,566,620	3,566,62		
Angola	Government		10,000	10,000	10,000	683,000	-	-					
Argentina	Ministerio Del Interior Obras Publicas Y Vivienda							595,000			-		
Australia	Government	8,655,700	5,615,454	1,518,900	4,468,591	329,875	354,359	342,727		475,000	475,00		
Austria	Government	-	-	-		-	-	-			-		
	City of Vienna	-	-	-	-	-	-	-			-		
Bahrain Belgium	Government Government	500,000	-	1,000,000	20,000	- 259,741	-	-	1,073,832		1,073,83		
Belgium	Government	2,900,000		291,496		259,741	14,258		1,073,032		1,073,83		
	MCidades	2,000,000		201,100		-	-	86,208			-		
Brazil	Codec Companhia							300,000			-		
	Governo Do Estado De Alagoas									1,159,368	1,159,36		
	Prefeitura da Cidade do Rio de Janeiro (PCRJ)	324,899	2,443,909	2,792,884	2,061,253	2,508,115	249,370	433,838			-		
Burkina Faso	Government	18,931	30,761	47,920	20,363			-					
Cameroon	Government	10 007 0 17	10,166	103,482	15,445	77,781	50,000	1,002,987			-		
Canada Capa Vorda	Government	10,267,649	1,960,883	396,456	- 36,061		-	-	050.000	50.000	-		
Cape Verde	Government Government	193,529	228,596	229,340	36,061 231,314	- 690,528	- 625,000	500,000	250,000 1,127,815	50,000	300,00		
	Kunshan Municipality	193,529	220,590	256,000	231,314	690,526	625,000	500,000	1,127,015		1,127,6		
	Municipality of Huangshan			230,000		_	-	150,000					
China	China Center for Urban Development									101,597	101,59		
	Urban and Rural Development & Management Commission,												
	China					375,000	-	-					
	Chengdu Municipal Peoples Government China Government	277,473							332,220		332,22		
	Alcadia Mayor de Tunja	211,413	-	-		77,991	-	-			-		
	Alcaldia Mayor de Bogota D.C				· ·	192.281	120,950						
	Area Metropolitana Del Valle De Aburra (AMVA)				167.277	197,492	-	-			-		
	APC - Colombia				141,811	-	-	-			-		
	ISVIMED				324,269	1,280,000	-	-			-		
	ICBF				147,967	-	-	-			-		
	Municipality of Medellin				2,000,000						-		
	Municipio Manizales					12,547	-	-			-		
	Secretaria Distrital De Desarrollo Economico (S.O.D.E) Secretaria Distrital De Ambiente de Bogota (SDA)			1,000,000	93,310	67,452 4,343	208,000	-					
						4,545	-	-					
	Secretaria Distrital De Planecion (SDP - Bogota) Secretaria De Educacion Distrital (Bogota)						250,489 77,610	-			-		
Colombia	Secretaria Distrital Gobierno De Bogota						377,007	-					
	Departmento Nacional De Planeacion (DNP)				149,660	-	-	-			-		
	ANSPE					49,635	-	-			-		
	Area Metropolitana De Bucaramanga (AMB)					-	190,000	320,000		326,611	326,61		
	Empresa Acueducto Alcantarillado Aseo Colombia						247,866	-			-		
	Municipio De Santiago De Cali						116,414	-			-		
	El Instituto Distrital Para Proteccion Idipron						34,904	-			-		
	Alcaldia Florencia Caqueta							129,702					
	Camara De Commercio Alcadia de Neiva							64,802 110,795			-		
	Alcadia de Neiva Alcadia Santa Marta							110,795 97,784					
	Servicio Nacional DeE Aprendizaje Sena							97,764	224,926		224.92		
	Alcadia de Bucaramanga - Santander								224,920	283.389	283.38		
	Ministerio De Ambiente y Desarrollo						188,616	188,647					
Comoros	Government			9,973				-			-		
Cyprus	Government	-	-	-	-	-	-	-			-		
Czech	Government						-	1,000,000			-		
Democratic Rep. of Congo	Government		10,000	260,000		-	-	-			-		
Denmark	Government			805,581	· ·	189,844	-	-		11,942,675	11,942,67		
Djibouti	Government Government					├	120,000	- 6.050.218			-		
Ecuador	Cuenca					-	412,440	0,050,218					
	Government	1,087,521	2,261,640	1,991,433	799,295	1,400,000	412,440	1,000,000	500,000		500,00		
	Informal Settlements Development Fund Egypt	1,007,021	2,201,040	1,001,-00	133,233	1,400,000	-	1,000,000	300,000	901,261	901,26		
								800,000					
Egypt	New Urban Communities Authority							000,000			-		
Egypt	New Urban Communities Authority Government Bahir Dar City Administration					250,000	-	- 490,060					

Status of the Foundation Special Purpose (Earmarked) and Technical Cooperation contributions from Central and Local Government

Annex D

European Union	Government	13,564,467	10,802,853	26,580,946	26,119,722	31,947,925	15,796,409	15,419,870	4,678,850	16,042,794	20,721,644
Finland	Government	66,740	119,010	164,560	-	· ·	-	33,296			-
France	Government	410,237	1,020,094	966,521	674,434	411,516	550,058	-	71,550		71,550
Gabon	Agence Francaise De Developpement Government			219,818 9,943	238,508	· ·	-	-			-
Gambia	Government			10,000		· ·	-	-			-
Gambia	Government	138,082	533,619	423,310	972,978	2,527,730	737,572	552,168	4,629,390		4,629,390
	(GIZ)	130,002	555,019	423,310	618,444	2,327,730	131,312	552,100	4,029,390	(16,764)	(16,764)
Germany	and Nuclear Safety				010,111					2,119,279	2,119,279
	City of Munich	28,127	-		-		-	-		2,110,210	-
Ghana	Government			9,950	10,000	250,000	500.000	-			-
Iraq	Government	-	-	-		1,273,537	-	-			-
India	Government			716,290	1,993,176	624,824	-	81,561		(31,561)	(31,561)
Indonesia	Government					337,593	306,614	316,953	302,000		302,000
Iran	Government	491,006	-	1,000,000	-		500,000	2,000,000			-
Iraq	Government			399,575	442,332		-	-			-
Ireland	Government	245,000	-	-	-	· ·	-	-			-
	Government	547,961	1,304,393	2,606,000	139,545		707,533	2,748,597	164,567	(41,133)	123,434
Italy	Agenzia Italiana per la Cooperazione allo Sviluppo								335,946		335,946
	Comune di Caserta					882,724	-	-			-
Japan	Government	31,193,046	77,195,911	10,816,295	35,547,418	7,991,337	47,037,555	16,265,380	955,389	14,296,452	15,251,841
	JICA			883,503	11,126,069	· ·	5,261,841	5,589,833			-
Jordan	Government	· · ·	63,910	63,910	63,910	-	-	139,876	64,099		64,099
Kanua	Government	· · ·	159,935	17,442	353,812	16,788	400,000	600,000			-
Kenya	Mandera County Government	2,074,522	259.010	-	250.601	1,414,179	-	240,000			-
Kuwait Libyan Arab Jamahiriya	Government Government	2,074,522	358,018 1.653.903	-	350,631 622,581	1,414,179	- 3,976,000				-
Libyan Arab Jamahiriya Luxembourg	Government	· · ·	1,653,903		622,581	├ ─────┼	3,976,000	-			-
LAO			-	-		140,000	-	-			-
Madagascar	Government Government				29,975	140,000	-	-			-
Malaysia	Government				29,975		-	-	4,000,000		4,000,000
Mali	Government		19,572	9,776	9,876		-		4,000,000		4,000,000
THE T	Government	160,552	80,657	152,942	192,769	9,924	500,000	500,000			-
	Corregidora Municipality	100,002	00,007	102,012	50,000	0,021	-	-			-
	Social				54,475	22,727		-			-
	Ciudades S.A. de C.V				* 17 11 #		260.705	-			-
	Guadalaja Municipality				360,000		-	-			-
	Gobierno del Estado de Hidalgo						262,812	-			-
	INFONAVIT						800,000	160,000		2,824,000	2,824,000
Mexico	JALISCO						-	-			-
Mexico	Municipo Gov. of Zapopan			188,078	240,000		-	600,000			-
	Municipio De Tlanepantla				77,580	40,816	-	-			-
	Municipio De Acapulco					135,227	-	-			-
	Camara De Senadores						-	19,157			-
	Municipio De Queretaro Mexico						-	500,000			-
	Municipio De Merida Del Estado							120,000			-
	Gobierno Del Estado De Sinaloa Government of Mexico									990,000	990,000
	SEDATU						1,000,000	-			-
Morocco	Government	78,248	150,275	461,577	-	334,705	-	-			-
	Government	├ ──── ↓				┢────┼				998,398	998,398
Mozambique	Programa De Desenvolvimento Municipal	├ ──── ↓				┢────┼		120,681			-
Namibia	Government	├ ──── ├	4 700 000	10,000		· · ·	-	-			-
Netherlands	Government	-	1,700,000	1,143,560		· ·	6,756,756	-			-
New Zealand	Government	250,000		- 19,942		4 070 000	-		770,000		770.000
Niger	Government Government	120,734	213,384	19,942 977,438	- 924,510	4,370,000	-	250,000	770,000		770,000
Nigeria	Kogi State Government	120,734	213,384	911,438	924,510	1,300,000	-	250,000			-
1.190.10	Ondo State Government				600,000	1,300,000	-	-			
Norway	Government	8.429.942	10.451.457	11.092.035	10,217,293	6.617.597	4,886,165	6.220.148	2.598.902	1.846.334	4.445.235
	Government	0,423,342	10,401,407	11,092,035	10,217,200	0,017,007	-,000,100	0,220,140	2,350,502	1,040,004	-,-++0,200
						59,457					
Pakistan											24,948
Pakistan	Development, Pakistan (DFATD)										
	Development,Pakistan (DFATD) Ministry of Climate Change, Pakistan			_				-		24,948	,
Philippines	Development, Pakistan (DFATD) Ministry of Climate Change, Pakistan Government		-	-	-		-			24,948	
	Development, Pakistan (DFATD) Ministry of Climate Change, Pakistan Government Government		- - 2,972.163	- - 300,000		- - 537,856	-	- - 2,178,603	1,776,366	24,948	-
Philippines	Development, Pakistan (DFATD) Ministry of Climate Change, Pakistan Government	- - 600,000	- - 2,972,163	- - 300,000	- - 300,000	- - 537,856	-	- - 2,178,603	1,776,366 2,673,368	24,948	1,776,366
Philippines Poland	Development, Pakistan (DFATD) Ministry of Climate Change, Pakistan Government Government Government		- - 2,972,163 -				-	- - 2,178,603 -		24,948	-
Philippines Poland	Development,Pakistan (DFATD) Ministry of Climate Change, Pakistan Government Government Min of Land Infrastructure & Transport Province of Gangwon, Korea		-	- - - - - - - - - - - - - - - - - - -						24,948	1,776,366
Philippines Poland	Development, Pakistan (DFATD) Ministry of Climate Change, Pakistan Government Government Government Min of Land Infrastructure & Transport	212,330	- 390,000	-	-		-	-		24,948	1,776,366
Philippines Poland Republic of Korea	Development, Pakistan (DFATD) Ministry of Climate Change, Pakistan Government Government Min of Land Infrastructure & Transport Province of Gangwon, Korea Government	212,330	-	-	-		- - - - 199,763	-	2,673,368	24,948	- 1,776,366 2,673,368 -
Philippines Poland Republic of Korea Russian Federation	Development, Pakistan (DFATD) Ministry of Climate Change, Pakistan Government Government Government Min of Land Infrastructure & Transport Province of Gangwon, Korea Government Yakutsk City Administration	212,330	- 390,000	-	-		-	-	2,673,368		- 1,776,366 2,673,368 -
Philippines Poland Republic of Korea Russian Federation	Development, Pakistan (DFATD) Ministry of Climate Change, Pakistan Government Government Min of Land Infrastructure & Transport Province of Gangwon, Korea Government Yakutsk City Administration Government	212,330	- 390,000	-	-		-	-	2,673,368		1,776,366 2,673,368
Philippines Poland Republic of Korea Russian Federation Rwanda Saudi Arabia Senegal	Development, Pakistan (DFATD) Ministry of Climate Change, Pakistan Government Government Min of Land Infrastructure & Transport Province of Gangwon, Korea Government Yakutsk City Administration Government Water and Sanitation Corporation Rwanda	212,330 390,000	- 390,000 10,000	- 390,000 -	-		- - 199,763 -	-	2,673,368	138,870	- 1,776,366 2,673,368 - - 199,093 -
Philippines Poland Republic of Korea Russian Federation Rwanda Saudi Arabia	Development, Pakistan (DFATD) Ministry of Climate Change, Pakistan Government Government Government Min of Land Infrastructure & Transport Province of Gangwon, Korea Government Yakutsk City Administration Government Water and Sanitation Corporation Rwanda Government	212,330 390,000	- 390,000 10,000	- 390,000 -	-		-	-	2,673,368		1,776,366 2,673,368

14

Annex D

	Government	-	10.000	10.000				500.000			
South Africa	City Johannesburg Metropolitan Council		10,000	10,000			126.800	-			-
	Government	12.848.323	11.416.031	1.835.932	4,460,197	1.055.617	625,930	501.672	320.171		320,171
	Barcelona City Council				.,	669.343	768.376	258,138	296,209		296,209
	City Council of Madrid							554,939			
Spain	Barcelona Provincial Government			132.070	1,423,987		-	-			-
•	Ministerio de Fomento							122.631			-
	AACID (Andalusian)						327,869	990,256	473,934		473,934
	ACCD (Agencia Catalana)								52,301		52,301
	Government			39,975	-			-			-
Sri Lanka	Ministry of Transport & Civil Aviation									156,389	156,389
Sudan					9,899	· ·	-	-			-
Sweden	Government	3,124,342	5,409,804	7,454,885	9,128,926	-	784,403	18,086,600		11,714,074	11,714,074
	Government	-	-		831,578	3,362,727	10,502,182	50,917	171,200		171,200
Switzerland	Ministry of Zurich									335,366	335,366
	State Secretariat for Economic Affairs (SECO)						-	150,000			-
Tanzania	Government			18,836	9,382	9,134	-	-			-
Tchad	Government				39,952	-	-	-		19,944	19,944
Togo	Government		9,970	-	-	9,970	-	-			-
Trinidad y Tobago	Government	-	-	-	-	· ·	-	-			-
Thailand	Government				-	32,500	-	-			-
Turkey	Government	100,000	-	-	-	-	-	-			-
Uganda	Government		10,000	-	-	· ·	-	-	62,190		62,190
	Government						-	-			-
UAE	Abu Dhabi Water and Electricity Authority (ADWEA)	1,514,125	1,999,950	-	-	-	-	-			-
	Dubai Municipality	-	-	44,977	-	61,359	-	-	89,000		89,000
United Kingdom	Government	11,500,100	5,329,136	3,001,747	16,040	1,417,275	1,356,047	8,322,500			-
United States of America	Government	16,005,168	13,719,326	18,734,264	12,020,820	4,649,461	4,766,828	53,754,187		2,644,493	2,644,493
Zambia	Government		19,980	-	-	-	-	301,400			-
Zimbabwe	Government		9,975	9,975	-	-	-	-			-
	Other Transfer Adjustments					(2,375,457)		-			-
Sub-total: 1		132,230,343	161,668,490	108,538,305	134,526,984	104,890,970	113,351,893	154,188,231	28,273,876.97	71,211,117.73	99,484,995
Sub-total 2: Other Donors (Details in Anne	x G)	-	-	-	-		-	56,065,884	4,451,890.64	40,296,227.45	44,748,118
Total		132,230,343	161,668,490	108,538,305	134,526,984	104,890,970	113,351,893	210,254,115	32,725,767.61	111,507,345.18	144,233,113

Annex E

Status of the Foundation Special Purpose (Earmarked) and Technical Cooperation contributions from Other Donors >> As at 31 December 2017 <<

										-
In United States Dollars]										
Donor	REVE	ENUE - (CASH B	ASIS		REVE	NUE - II	PSAS B	Asis	
	2010	2011	2012	2013	2014	2015	2016		2017	ľ
	Total	Total	Total	Total	Total	Total	Total	Foundation	Tech. Coop	
CA Riegelsberger, Germany	-	-	-			-	-			_
CD (Catal Coop Dev. Agency)		134,810	-	· · ·	- · -	-	-			_
rican Development Bank			848,889	848,879	359,300	150,000	-	-		_
rican Union	-					-				-
Fayhaa Union of Municipalities	12,300	28,680				-	-			
nerican University of Beirut (AUB) ab Authority for Agricultural Investment and Development	9,973	-	-	· ·	· · ·	-	-			
AAID)	242,645	-	-			-	-			_
menia National Committee of Canada	-	-				-	-			_
cadis			95,176	67,700	56,117	60,000	58,831			-
ian Development Bank (ADB)	2,642,573	200,000	274,765	20,025	1,189,860	-	2,030,344		200,088	3
Verband			59,288		3,237,387		-			-
tion Aid ian Habitat Society			379,112	· ·	278,859 50,000	218,363	359,463			1
elphi Research GMBH					30,000	510,313			371,737	,
A Group Management Services						510,515	340,412		5/1,/5/	1
aptation Fund Board							4,500,000		80,000)
tive Learning Solutions Ltd							,,	20,000		Ì
SF AG	249,320	562,253	565,364	636,005	74,768	-				
ijing Elite Foundation for Housing Technology	-	-	-		· ·	-	-			l
ntley University Conc.	-	-	-	-		-	-			
& Melinda Gates Foundation		73,000	50,645	109,668	· ·	-	-			
byoung		300,000	300,000	300,000	- · -	-				
reau of Shanghai World Expo	729,133	1,093,923	-	· ·	- ·	-	-			Ì
O Foundation INC			<u> </u>		├ ───┼	-	288,234	000.005		
ock by Block							12,000,000	300,000	444.000	
nco Centroamericano de Integracion Economica mpania Festival Foundation			313,500	977,225	· · ·				441,000	,
dbury Kenya Ltd.	10,000	-		-		-				
RE International UK	10,000	30,943	-			-				1
ca Cola Atlanta	60,000	-	750,000	750,000	· ·	200,000				1
ca Cola Far East Ltd	50,000		50,000	-	· ·	-	-			
ca Cola India	-	99,950	199,945	-	100,000	-				
ca Cola Nepal	-	-	-	-	· ·	-	-			_
ca Cola Southeast Asia Inc.	69,975	199,950	-	199,950	· ·	200,000	-			_
mmon Commodities Fund (CCF)	-	-	-	· ·	· ·	-	-			_
nstruction Bureau of Jiangyin City		107,138	-		· ·	-	-			-
nsumers Union of Tajikistan	-	-	-	-	-		-			
rporacion Adnina de Fomento (CAF) rporacion Volver a la Gente		100,000 101,565	177,490	75,857	204,143		15,000			
DSUDE		101,505	371,774	577,015						ī
puncil of Europe Development Bank	-		-	-		-				Ī
ina Environmental Protection Foundation (CEPF)				56,135	· ·	-				Î
onstruction Bureau of Jiangyin City				13,841	-	-				
jame				25,000	I	-	-			Ì
almers University of Technology				-	26,000	-	-			
llent AG					· ·	-	-			
PA				336,340	- · -	-				
rdaid			┝───┤		33,000	-	-			
nmunity Chest of Korea (CCK) DEC Companhia DE Desenvolvimento					457,038	-	-			1
					+	-	300,000			l
utsche Gesellschaft fur Technische Zusammenarbeit (GTZ)	-	-		· ·	· · ·	-	-			
ppelmayr Cacle Car GMBH					┢──┼		148,620			
sos Foundation					├ ──┤		1,429,608			1
Icational Development Center (EDC) opean Association of Development Research and Training	-	-	-	· ·	<u> </u>	-	-			
utes (EADI)			-		-					
tive Industries						109,890				_
opean Investment Bank	39,594	-	-	25,837	1,776,744	-	-			
petrol S.A.			660,880		- ·]	-	-			
ctricite de France (EDF)			└─── ↓	59,974	· ·	-	-			
csson					249,658	-	9,348			
presa De Energia De Bogota					├ ──┤	195,695	-			1
gie			├		├ ───┼	-	35,000			
Iropean Climate Foundation					├ ───┼			200,000		Ì
0				49,800	<u>⊢ ·</u> ∔	73,920	-		000 000	
rd Foundation SADU	-	-	97,460	105,000		-	100,000		200,000)
		58,364 60,000	134,544	59,200 50,000		- 109,000	- 31,000			

Annex E

Fukuoka International Exchange Foundation	639,821	625,544	205,227	860,227	2,415,000	-	-		3,250,000	3,250,0
Fundacao Euclides Da Cunha	87,079	63,017	73,644	144,099	4,819	-	-			-
Fundacao Vale	107,000	-	-	-		-	-			
Fundacao Sousandre De Apoio			-	-	· ·	-	-			
Fiduoccidente				45,388	291,307	-	-			
Fundacion Avina					10,000	-	-			
Federal University of Technology					75,000	-	-			
Fondazione Politecnico Di Milano						16,411				
GDF Suez			30,000			-	-			
Global Environment and Technology Foundation		21,924	192,921							
Global Green Growth Institute		21,324	126,500	126,500		-	-			
Google Inc.	300,000	-	-	-		-				
Gulf Cooperation Council (GCC)	300,000	-	-	29,907			-			
Grand Korean Leisure Company (GKL)				23,307		-				
Hameen University						-	119,890	133,179		133,1
Hanhyo Life					100,000	-	-	133,179		155,1
Hyundai Motor Company		395,579	-		-		-			
Humble Bundle		353,375	-			70,775				
Hivos People Unlimited						-	240,430			
•							240,430		5 4 44 604	E 1 4 1 G
Here Be Dragons (HBD) Investments Group	4,753,300	1,466,389	656,392	1 067 750	· ·	40 700			5,141,694	5,141,6
IBRD/World Bank IFAD	4,753,300	1,466,389		1,267,759		49,723	-	220.000		
		-	161,840 -	650,910	1,480,000	-	-	220,000		220,0
Integrated Financial Engineering (IFE Group)		-	-	· ·	· ·	-	-			
International Finance Corporation (IFC)			-			-	-			
IFRC Red Cross	16,822	82,599			2,000,188		-		(000,000)	
International Organization for Migration (IOM)	-	-	42,980	26,510	21,208	500,845	-		(228,922)	(228,9
IPADE (Instituto de Promocion y Apoyo al Desarrollo)	- ·		-	· ·			-			
IPSC		91,853	-		· ·	-	-			
International Ecological Safety Cooperative Organisation (IESCO)				499,900		-	-			
International Mayors Communication Centre (IMCC)					179,975		-			
International Centre Migration Policy Development						814,540				
International City Leaders							200,000			
International Institute for Environment (IIED)						-	42,129			
International Real Estate Federation (FIABCI)								20,000		20,0
Japan HABITAT Association	30,000	-	-	· ·		-	-			
Japan Platform	-	-	-	· ·		-	-			
Japan Water Forum		18,800	-	· ·	⊢ · ∤	-	-			-
Katahira and Engineers International	38,384	-	-	· ·		-	-			-
Knorr-Bremse	-	-	-	· ·		-	-			
Kings College	-	-	-	· ·	<u> </u>	-	60,827			
Kreditanstalt Fur Wiederaufbau (KFW)						-	319,728	11,232	11,848,341	11,859,5
Lafarge, France			29,968			-				
Lane Xang Minerals	-	-	-	· ·	<u> </u>	-	-			
Lanxess Deutschland Gmbh		2,775	-			-	-			
LIFT/UNOPS	982,810	109,202	-	· ·		-				
Madina Munawara	-	-	-			-				
Love in Lights						62,083	-			
Mojang AB			100,000	891,210	653,805	2,429,087	100,000			
Municipality of Dakar		-	-	· ·	⊨ · ∔	-	-			
Municipality of Hani I Elezit	26,128	-	-	· ·		-	-			
Municipality of Malanga - Spain		-	-	· ·	· ·	-	-			
Malteser International	1									
Mongol Diving LLC			1		322,331	-	-			
				· ·	· ·		-			
Narotam Sekhsaria Foundation (NSF)				- 50,022	-	-	-			
Narotam Sekhsaria Foundation (NSF) Norwegian People's Aid	-	-	-	· ·	· ·		-			
Narotam Sekhsaria Foundation (NSF) Norwegian People's Aid Netherlands Organisation for Scientific Research	-		-	- 50,022	-	-	-			
Narotam Sekhsaria Foundation (NSF) Norwegian People's Aid Netherlands Organisation for Scientific Research Norwegian Refugee Council				- 50,022 -			- - - 22,676		917,505	917,5
Narotam Sekhsaria Foundation (NSF) Norwegian People's Aid Netherlands Organisation for Scientific Research Norwegian Refugee Council Organization of the Islamic Conference (OIC)	75,000	-	-	- 50,022 - 74,950		-	- - 22,676 -		917,505	917,5
Narotam Sekhsaria Foundation (NSF) Norwegian People's Aid Netherlands Organisation for Scientific Research Norwegian Refugee Council Organization of the Islamic Conference (OIC) Organizzazione Overseas				- 50,022 - 74,950 -		· · · ·	- - 22,676 - -		917,505	917,5
Narotam Sekhsaria Foundation (NSF) Norwegian People's Aid Netherlands Organisation for Scientific Research Norwegian Refugee Council Organization of the Islamic Conference (OIC) Organizzazione Overseas OPEC fund for International Development	75,000	-	-	- 50,022 - 74,950		· · · · ·	- - 22,676 - - -		917,505	917,5
Narotam Sekhsaria Foundation (NSF) Norwegian People's Aid Netherlands Organisation for Scientific Research Norwegian Refugee Council Organization of the Islamic Conference (OIC) Organizzazione Overseas OPEC fund for International Development Office of the Special Envoy of the SG (OESG)	75,000	-	-	- 50,022 - 74,950 -		- - - - - - - - - - - - - - - - - - -	- - 22,676 - - - - -		917,505	917,5
Narotam Sekhsaria Foundation (NSF) Norwegian People's Aid Netherlands Organisation for Scientific Research Norwegian Refugee Council Organization of the Islamic Conference (OIC) Organizzazione Overseas OPEC fund for International Development Office of the Special Envoy of the SG (OESG) Organisation International De Ia	75,000	-	-	- 50,022 - 74,950 -		· · · · ·	- - 22,676 - - -		917,505	917,5
Narotam Sekhsaria Foundation (NSF) Norwegian People's Aid Netherlands Organisation for Scientific Research Norwegian Refugee Council Organization of the Islamic Conference (OIC) Organizzazione Overseas OPEC fund for International Development Office of the Special Envoy of the SG (OESG) Organisation International De la Oxford Brookes University		-	-			- - - - - - - - - - - - - - - - - - -	- - - - - - - - - - - - - - 35,000	20,000	917,505	917,5
Narotam Sekhsaria Foundation (NSF) Norwegian People's Aid Netherlands Organisation for Scientific Research Norwegian Refugee Council Organization of the Islamic Conference (OIC) Organizzazione Overseas OPEC fund for International Development Office of the Special Envoy of the SG (OESG) Organisation International De Ia	75,000	-	-	- 50.022 - - 74.950 - - - - 4.080		- - - - - - - - - - - - - - - - - - -	- - - 22,676 - - - - - - - 35,000	20,000	917,505	917,5
Narotam Sekhsaria Foundation (NSF) Norwegian People's Aid Netherlands Organisation for Scientific Research Norwegian Refugee Council Organization of the Islamic Conference (OIC) Organizzazione Overseas OPEC fund for International Development Office of the Special Envoy of the SG (OESG) Organisation International De la Oxford Brookes University		-	-			- - - - - - - - - - - - - - - - - - -	- - - - - - - - - - - - - - 35,000	20,000	917,505	917,5
Narotam Sekhsaria Foundation (NSF) Norwegian People's Aid Netherlands Organisation for Scientific Research Norwegian Refugee Council Organization of the Islamic Conference (OIC) Organizazione Overseas OPEC fund for International Development Office of the Special Envoy of the SG (OESG) Organisation International De Ia Oxford Brookes University People of Japan	75,000 - - 8,773 -	10,393	9,854	- 50.022 - - - - - - - - - - - - - - - - - -		- - - - - - - - - - - - - - - - - - -	- - 22,676 - - - - - - - - - - - - - - - - - -		917.505	917,5 20,0 6,5
Narotam Sekhsaria Foundation (NSF) Norwegian People's Aid Netherlands Organisation for Scientific Research Norwegian Refugee Council Organization of the Islamic Conference (OIC) Organizatione Overseas OPEC fund for International Development Office of the Special Envoy of the SG (OESG) Organisation International De la Oxford Brookes University People of Japan Plan International	75,000 - - 8,773		- - 9,854	- 50.022 - - - - - - - - - - - - - - - - - -		- - - - - - - - - - - - - - - - - - -	- - - 22,676 - - - - - - - - 35,000 - - -		917,505	917,s 20, 6,
Narotam Sekhsaria Foundation (NSF) Norwegian People's Aid Netherlands Organisation for Scientific Research Norwegian Refugee Council Organization of the Islamic Conference (OIC) Organization of the Islamic Conference (OIC) Organization of the Islamic Development OPEC fund for International Development Office of the Special Envoy of the SG (OESG) Organisation International De Ia Oxford Brookes University People of Japan Plan International Pony Chang Foundation	75,000 - - 8,773 -	10,393	9,854	- 50.022 - - - - - - - - - - - - - - - - - -		- - - - - - - - - - - - - - - - - - -	- - 22,676 - - - - - - - - - - - - - - - - - -		917,505	917, 20, 6,
Narotam Sekhsaria Foundation (NSF) Norwegian People's Aid Netherlands Organisation for Scientific Research Norwegian Refugee Council Organization of the Islamic Conference (OIC) Organizzazione Overseas OPEC fund for International Development Office of the Special Envoy of the SG (OESG) Organisation International De la Oxford Brookes University People of Japan Plan International Pony Chang Foundation Rafik Hariri Foundation	75,000 - - 8,773 -		9,854 9,854 328,183			- - - - - - - - - - - - - - - - - - -	- - 22,676 - - - - - - - - - - - - - - - - - -		917,505	917, 20, 6,
Narotam Sekhsaria Foundation (NSF) Norwegian People's Aid Netherlands Organisation for Scientific Research Norwegian Refugee Council Organization of the Islamic Conference (OIC) Oganizzazione Overseas OPEC fund for International Development Office of the Special Envoy of the SG (OESG) Organization International De Ia Oxford Brookes University People of Japan Plan International Pony Chang Foundation Rafik Hariri Foundation Rockefeller Foundation	75,000 - - - - - - - - -	- - - - - - - - - - - -	9,854 9,854 - 328,183 -	- 50,022 - - - - - - - - - - - - - - - - - -		- - - - - - - - - - - - - - - - - - -	- - - 22,676 - - - - - - - - - - - - - - - - - -		917,505	917, 20, 6,
Narotam Sekhsaria Foundation (NSF) Norwegian People's Aid Netherlands Organisation for Scientific Research Norwegian Refugee Council Organization of the Islamic Conference (OIC) Organization International Development Office of the Special Envoy of the SG (OESG) Organisation International De Ia Oxford Brookes University People of Japan Plan International Pony Chang Foundation Rafk Haritir Foundation Rockefeller Foundation Rotary International ROCKEFELLER PHILANTHROPY ADVISORS	75,000 - - - - - - - - -	- - - - - - - - - - - -	9,854 9,854 - 328,183 -	- 50,022 - - - - - - - - - - - - - - - - - -		- - - - - - - - - - - - - - - - - - -	- - - 22,676 - - - - - - - - - - - - - - - - - -			917,5 20,0 6,5
Narotam Sekhsaria Foundation (NSF) Norwegian People's Aid Netherlands Organisation for Scientific Research Norwegian Refugee Council Organization of the Islamic Conference (OIC) Oganizzazione Overseas OPEC fund for International Development Office of the Special Envoy of the SG (OESG) Organization International De la Oxford Brookes University People of Japan Plan International Pony Chang Foundation Rafik Hariri Foundation Rockefeller Foundation Rotzy International ROCKEFELLER PHILANTHROPY ADVISORS Swedish Agency for Economic and Regional Growth (Tillvaxtverket)	75,000 - - - - - - - - -	- - - - - - - - - - - -	9,854 9,854 - 328,183 -	- 50,022 - - - - - - - - - - - - - - - - - -		- - - - - - - - - - - - - - - - - - -	- - 22,676 - - - - - - - - - - - - - - - - - -			917,5 20,0 6,5
Narotam Sekhsaria Foundation (NSF) Norwegian People's Aid Netherlands Organisation for Scientific Research Norwegian Refugee Council Organization of the Islamic Conference (OIC) Organization of the Islamic Conference (OIC) Organization of the Islamic Conference (OIC) OPEC fund for International Development Office of the Special Envoy of the SG (OESG) Organisation International De la Oxford Brookes University People of Japan Plan International Pony Charg Foundation Rafk Hairi Foundation Rockefeller Foundation Rockefeller Foundation Rockefeller Foundation ROCKEFELLER PHILANTHROPY ADVISORS Swedish Agency for Economic and Regional Growth (Tillvaxtverket) Sagittarius Mining Inc.	75,000 - - - - - - - - -	- - - - - - - - - - - -	9,854 9,854 - 328,183 - - - -	- 50.022 - - - - - - - - - - - - - - - - - -		- - - - - - - - - - - - - - - - - - -	- - 22,676 - - - - - - - - - - - - - - - - - -			917,5 20,0 6,5
Narotam Sekhsaria Foundation (NSF) Norwegian People's Aid Netherlands Organisation for Scientific Research Norwegian Refugee Council Organization of the Islamic Conference (OIC) Office of the Special Envoy of the SG (OESG) Organisation International De Ia Oxford Brookes University People of Japan Plan International Pony Chang Foundation Rafik Hariri Foundation Rocksfeller Foundation Rocksfeller Foundation Rocksfeller Foundation ROCKEFELLER PHILANTHROPY ADVISORS Swedish Agency for Economic and Regional Growth (Tillvaxtverket) Sagittarius Mining Inc. Seville City Council, Spain.	75,000 - - - - - - - - -	- - - - - - - - - - - - - - - - - - -	9,854 9,854 - 328,183 - - - - -		- - - - - - - - - - - - - - - - - - -	- - - - - - - - - - - - - - - - - - -	- - - - - - - - - - - - - - - - - - -			917,5 20,0 6,5
Narotam Sekhsaria Foundation (NSF) Norwegian People's Aid Netherlands Organisation for Scientific Research Norwegian Refugee Council Organization of the Islamic Conference (OIC) Organization of the Special Envoy of the SG (OESG) Organisation International De Ia Oxford Brookes University People of Japan Plan International Pony Chang Foundation Rafik Hariri Foundation Rockefeller Foundation Rockefeller Foundation Rockefeller Foundation Rockefeller Foundation ROCKEFELLER PHILANTHROPY ADVISORS Swedish Agency for Economic and Regional Growth (Tillvaxtverket) Sagittarius Mining Inc. Serville City Council, Spain. Siemens AG	75,000 - - - - - - - - -	- - - - - - - - - - - -	9,854 9,854 - 328,183 - - - -		- - - - - - - - - - - - - - - - - - -	- - - - - - - - - - - - - - - - - - -	- - 22,676 - - - - - - - - - - - - - - - - - -			917,5 917,5 0 0 0 0 0 0 0 0 0 0 0 0 0 0 0 0 0 0 0
Narotam Sekhsaria Foundation (NSF) Norwegian People's Aid Netherlands Organisation for Scientific Research Norwegian Refugee Council Organization of the Islamic Conference (OIC) Organizazione Overseas OPEC fund for International Development Office of the Special Envoy of the SG (OESG) Organisation International De la Oxford Brookes University People of Japan Plan International Pony Chang Foundation Rafik Hariri Foundation Rockefeller Foundation Rockefeller Foundation Rockefeller Foundation Rockefeller Foundation Rotery International ROCKEFELLER PHILANTHROPY ADVISORS Swedish Agency for Economic and Regional Growth (Tillvaxtverket) Sagittarius Mining Inc.	75,000 - - - - - - - - -	- - - - - - - - - - - - - - - - - - -	9,854 9,854 - 328,183 - - - - -		- - - - - - - - - - - - - - - - - - -	- - - - - - - - - - - - - - - - - - -	- - - - - - - - - - - - - - - - - - -			917,5 20,0 6,5

Annex E

	1									
Soroptimist International of the Americas Japan Minami Region	-	-	-	· · ·	· · ·		-			-
Space Imaging	-	-	-		· · ·	-	-			-
Stability Pact for Europe	-	-	-	· ·	· · ·	-	-			-
Starbucks	-	-	-		· · ·	-	-			-
Swedish National Police Board	-	-	-	· ·	· · ·	-	-			-
Search For Common Good (SFCG)			45,975	60,000	15,575	-	-			-
SAERG			25,534			-	-			-
Somaliland Development Fund (SDF)					-	8,608,000	-			-
Swedish Energy Agency					-			325,745		325,745
The Salvation Army - Sri Lanka	555,736	185,229	-		· ·	-	-			-
The Secretariat of the Unionn For the Mediterranean								23,104		23,104
UAE Red Crescent	-	-	-	-	· ·		-			-
UNA Consortium	-	-	-		· ·		-			-
Tellus Institute						25,000	80,000			-
UNAIDS/UNDP Joint Programme	68,600	-	-	48,600	· ·	-	-			-
UN Development Assistance Plan (UNDAP)		153,712	438,384	983,683	· ·	-	-			-
UNDG Haiti Reconstruction Fund		12,780,640	-			-	-			-
UNDG, Iraq Trust Fund, BRSP	3,619,882	499,406	-			-	-			-
UNDP (incl. one UN fund)	6,717,734	8,093,260	9,883,871	10,714,828	29,503,584	10,048,251	19,137,406	3,000,000	9,352,712	12,352,712
UNECA	-	-	-	272,000	-	-	-			-
UNECE	1				_	69,000				
UNEP	180,000	730,000	130,000	1,876,234	-	500,000	184,990			
UNESCAP	-	-	-	-	240,000	28,598				-
UNESCO		137,715	10,700	-		-	-			-
UNESCWA	-	-	-	-		-	-			-
UNFPA	-	1,142,795	1,488,991	409,039	1,305,100	-	-	(167,845)	116,334	(51,511)
UNHCR	2,954,684	892,296	1,066,628	4,939,184	3,534,314	749,487	255,851			-
UNICEF	637,931	1,214,483	295,310	655,389	3,858,758	6,340,906	525,370		2,929,961	2,929,961
UNMISS			396,755	475,200		-	-			-
UNWomen					30,000	-	-		483,700	483,700
UNCDF						107,000	-			-
UNSCO						40,000	-			-
UNSOS						-	198,993			-
UNMEER						126,723	-			-
UNISDR (UN International Strategy for Disaster Reduction)	58,315	100,000	85,000	70,000		-	-			-
United Nations Trust Fund for Human Security (UNTFHS)		514,263	-	-		-	223,095		1,573,975	1,573,975
United Nations Federal Credit Union	6,100	-	-			-	-		.,	
United Nations Fund for International Partnership (UNFIP)	0,100	97,500	-		-		-			-
United Nations General Trust Fund	6,396,832	2,957,917	1,351,134	1,955,432	1,508,256		927,080		674,999	674,999
United Nations Institute for Training and Research (UNITAR)	-	-	-	-	-		-		01 1,000	-
United Nations Mission in Afghanistan	-	-	-	-		_	-			_
United Nations Office for Humanitarian Affairs	-	-	-		7,850,850		-			-
United Nations Office for Project Services (UNOPS)	846,688	49,500	2,800,161	3,448,208	1,341,800	5,078,437	8,437,443	244,356	(489,850)	(245,494)
United Nations Secretariat	-		-	-	-	0,010,401	-	244,000	(403,000)	- (240,404)
United Nations Stabilization Mission in Haiti (MINUSTAH)						399,832	-			
UN Department of Political Affairs	1					333,032	-	56,069	150,000	206,069
UNFCU	1					27,009		50,009	100,000	200,009
Universidad Veracruzana		_	-	-	· .	- 27,009				-
Universidad Veracruzana University of Pavia (UNIPV)			- 51,432		· ·					
	1	54,274			· ·		-			
University of Toronto		-	96,970		· · ·		-			
Ulaanbaatar City Government	00.070		1 100 770	36,749		699,396			0 507 007	
UN-OCHA	23,979	-	1,169,778			-	2,746,000		2,527,237	2,527,237
VARA	-	-	-			-	-			-
Veolia Environment	52,800	-	-			35,000	35,000	39,550		39,550
VNG International		4,526	-		· · ·	-	-			-
WFP	15,000	-	376,965		· · ·	-	293,590			-
WHO		1,356,589	-		· ·	420,051	•			
Water and Sanitation Corporation	-	-	-	-		-	34,527			-
World Jewish Relief	-	-	-		-	-	-			-
World Wide Fund	}			I		101,641	-			-
Wuhan Land Use and Spatial Planning							200,000		750,000	750,000
Wuppertal Institut Fur Klima, Umwelt, Energie GMBH				130,171		14,253	-			-
Y's Men International	-	-	-				-			-
Others	1,335	335	-	<u> </u>	· ·	-				-
					-	-	-			-
Total	33,367,541	37,138,062	27,129,363	36,143,340	64,698,186	40,881,481.80	56,065,884	4,451,891	40,296,227	44,748,118

Annex F

Top Ten Donors of UN-HABITAT 2012-2017 >> As at 31 December 2017 <<

Core Contributions (R	egula	ar Budget and Founda	tion	Non-Earmarked Contri	ibutic	ons)					
2012 USD 21.7 Million		2013 USD 20.1 Million		2014 USD 18.7 Million	-			2016 USD 15.9 Million		2017 USD 15.3 Million	
Donor	%	Donor	%	Donor	%	Donor	%	Donor	%	Donor	%
1 Regular Budget	49.6	 Regular Budget 	57.3	 Regular Budget 	59.7	 Regular Budget 	84.3	1 Regular Budget	85.3	1 Regular Budget	83.5
2 Norway	24.9	2 Norway	21.9	2 Sweden	15.6	2 Norway	3.9	2 United States of America	4.8	2 United States of America	4.5
3 Sweden	11.0	3 Sweden	11.5	3 Norway	7.9	3 United States of America	3.8	3 Norway	3.8	3 Norway	3.9
4 United States of America	8.8	4 United States of America	3.5	4 Germany	5.2	4 Finland	3.3	4 China	2.2	4 China	2.3
5 Finland	2.8	5 Finland	3.0	5 United States of America	3.7	5 China	2.2	5 India	1.6	5 South Africa	1.8
6 Canada	0.7	6 China	0.5	6 Finland	3.2	6 South Africa	0.8	6 France	0.7	6 Namibia	1.0
7 India	0.5	7 Republic of Korea	0.5	7 South Africa	1.1	7 Republic of Korea	0.6	7 Republic of Korea	0.5	7 Japan	0.8
8 Republic of Korea	0.4	8 Japan	0.4	8 China	0.8	8 India	0.4	8 Eritrea	0.3	8 India	0.7
9 South Africa	0.4	9 Kenya	0.3	9 India	0.7	9 Japan	0.2	9 Zimbabwe	0.2	9 Republic of Korea	0.7
10 Japan	0.4	10 Sri Lanka	0.1	10 Republic of Korea	0.5	10 Burkina Faso	0.2	10 Sri Lanka	0.2	10 Kenya	0.4
Others	0.6	Others	1.0	Others	1.6	Others	0.3	Others	0.4	Others	0.4

Earmarked Contributions (including UN Development Account contributions)											
2012 USD 135.7 Million		2013 USD 170.8 Million		2014 USD 154.0 Million		2015 USD 154.2 Million		2016 USD 210.1 Million		2017 USD 144.2 Million	
1 European Union	19.6	1 Japan	20.5	1 European Union	13.0	1 Japan	33.9	1 United States of America	25.6	1 European Union	14.4
2 United States of America	13.8	2 European Union	15.1	2 UNDP (incl. one UN fund)	9.4	2 European Union	10.2	2 Japan	10.4	2 Japan	10.6
3 Norway	8.2	3 United States of America	6.9	3 Japan	9.3	3 Switzerland	6.8	3 UNDP (incl. one UN fund)	8.7	3 UNDP (incl. one UN fund)	8.6
4 Japan	8.0	4 JICA	6.4	4 Saudi Arabia	8.5	4 UNDP	6.5	4 Sweden	8.6	4 Denmark	8.3
5 UNDP	7.3	5 UNDP (incl. one UN fund)	6.2	5 IFAD	5.5	5 Somalia Dev. Fund	5.6	5 European Union	7.5	5 KFW	8.2
6 Sweden	5.5	6 Norway	5.9	6 UN-OCHA	5.1	6 Netherlands	4.4	6 Block by Block	5.7	6 Sweden	8.2
7 United Kingdom	2.2	7 Sweden	5.3	7 Afghanistan	4.8	7 UNICEF	4.1	7 UNOPS	4.0	7 Germany	4.7
8 Saudi Arabia	2.1	8 UNHCR	2.9	8 Sweden	4.0	8 UNOPS	3.3	8 United Kingdom	4.0	8 Here Be Dragons (HBD)	3.6
9 UNOPS	2.1	9 Australia	2.6	9 Afghanistan	4.0	9 Norway	3.2	9 Norway	3.0	9 Norway	3.1
10 PCRJ	2.1	10 Spain	2.6	10 United States of America	3.7	10 United States of America	3.1	10 Ecuador	2.9	10 Republic of Korea	3.1
Others	29.2	Others	25.6	Others	33.1	Others	18.9	Others	19.6	Others	27.2

Total Contributions											
2012 USD 157.4 Million		2013 USD 190.9 Million		2014 USD 172.7 Million		2015 USD 170.0 Million		2016 USD 226.0 Million		2017 USD 159.6 Million	
1 European Union	16.9	1 Japan	18.4	1 European Union	11.2	1 Japan	30.8	1 United States of America	24.1	1 European Union	13.0
2 United States of America	13.1	2 European Union	13.5	2 UNDP (incl. one UN fund)	8.4	2 European Union	9.3	2 Japan	9.7	2 Japan	9.6
3 Norway	10.5	3 Norway	7.6	3 Japan	8.3	3 Regular Budget	7.8	3 UNDP (incl. one UN fund)	8.1	3 Regular Budget	8.0
4 Japan	6.9	4 United States of America	6.6	4 Saudi Arabia	7.6	4 Switzerland	6.2	4 Sweden	8.0	4 UNDP (incl. one UN fund)	7.7
5 Regular Budget	6.8	5 Regular Budget	5.9	5 Regular Budget	6.5	5 UNDP	5.9	5 European Union	7.0	5 Denmark	7.5
6 UNDP	6.3	6 Sweden	5.9	6 Sweden	6.0	6 Somalia Dev. Fund	5.1	6 Regular Budget	6.0	6 KFW	7.4
7 Sweden	6.3	7 JICA	5.8	7 IFAD	4.9	7 Netherlands	4.0	7 Block by Block	5.3	7 Sweden	7.4
8 United Kingdom	1.9	8 UNDP (incl. one UN fund)	5.5	8 UN-OCHA	4.5	8 UNICEF	3.7	8 UNOPS	3.7	8 Germany	4.2
9 Saudi Arabia	1.8	9 UNHCR	2.6	9 Norway	4.4	9 UNOPS	3.3	9 United Kingdom	3.7	9 Here Be Dragons (HBD)	3.2
10 UNOPS	1.8	10 Australia	2.3	10 Afghanistan	4.3	10 United States of America	3.2	10 Norway	3.0	10 Norway	3.2
Others	27.7	Others	25.9	Others	33.9	Others	20.7	Others	21.4	Others	28.8